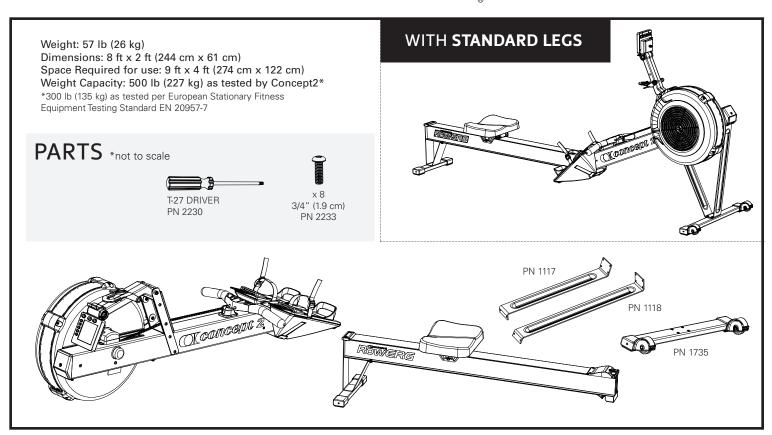
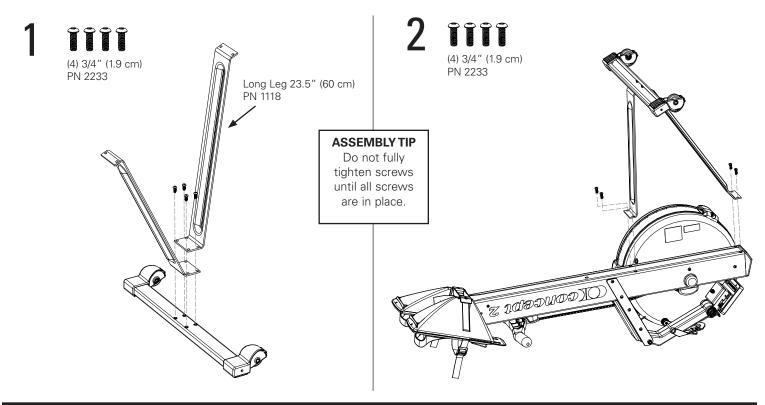
Concept 2 ROVERG ASSEMBLY INSTRUCTIONS

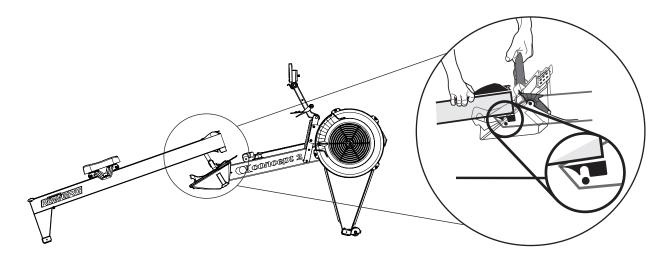


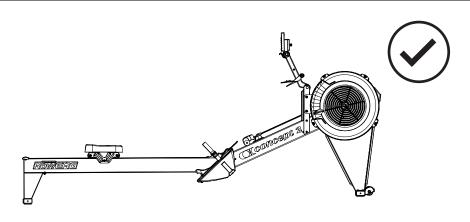




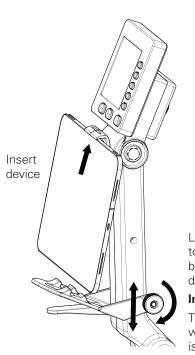
Questions? Comments? Problems?

Contact Concept2 directly at **800.245.5676** (US and Canada) Or visit us online: **concept2.com**





How to Use the Device Holder





Download our FREE ErgData app for:

- Workouts
- More data displays
- Real time rowing with the Concept2 community

concept2.com/ergdata





Loosen knob to slide lower bracket up or down.

Important:

Tighten knob when device is in place.

Pinch and release to remove device.

