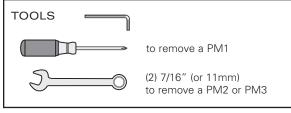
RETROFIT OR REPLACE PM4 ON MODEL B

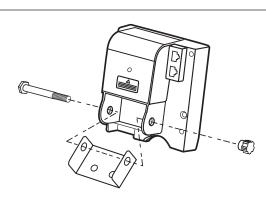




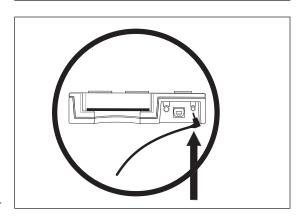
1a.



2.



4.





concept2.com







Note:

The PM4 has been factory-programmed to prevent possible battery drainage during shipping.

To restore power, perform ONE of the following procedures:

- 1. Insert and remove the LogCard into the PM4. A standard credit card will also work.
- 2. Plug in the pickup cable from your Indoor Rower and pull on the handle.

Troubleshooting: If your PM4 still fails to activate, use a pencil or a ball point pen and press into the hole on the back right side of the PM4. This will reset and activate your PM4.

10/06